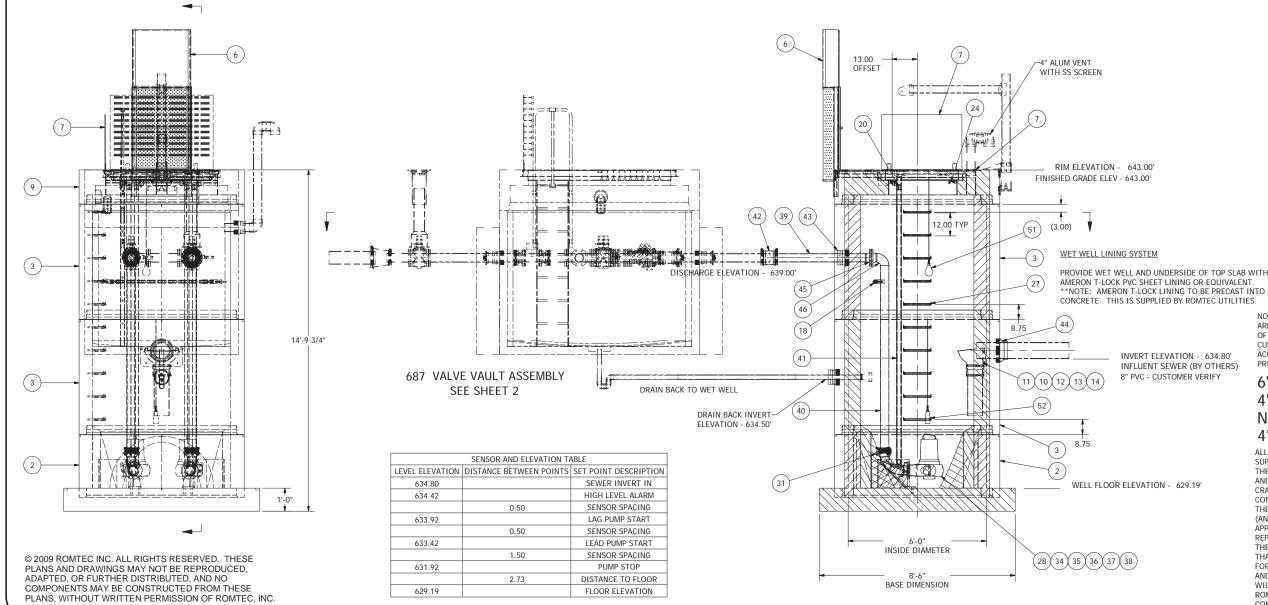
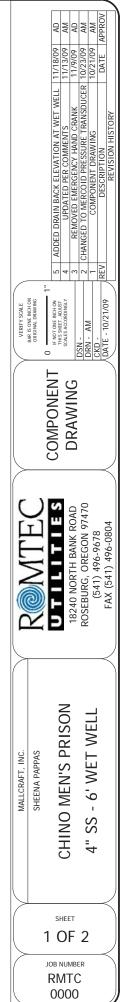


NOTE: WET WELL TOP SLAB IS H-20 OCCASIONAL TRAFFIC RATED





NOTE: ALL DIMENSIONS AND ELEVATIONS SHOWN ARE NOMINAL DIMENSIONS. IT IS THE RESPONSIBILITY OF THE ON-SITE CONTRACTOR OR ROMTEC UTILITIES CUSTOMER (NOT ROMTEC UTILITIES) TO VERIFY THE ACCURACY OF ANY CRITICAL DIMENSIONS OR ELEVATIONS PRIOR TO SETTING OR INSTALLING ANY EQUIPMENT.

6' DIAMETER WET WELL

NP3102 FLYGT PUMPS

4" SS - 687 VALVE VAULT

ALL MATERIALS SHOWN ON THIS SHEET WILL BE

THE SITE AFTER THE HOLE HAS BEEN EXCAVATED AND SHORED. THE CONTRACTOR SHALL SUPPLY A

CRANE OF SUFFICIENT SIZE TO LOWER ALL THE CONCRETE PIECES INTO THE HOLE SAFELY. THE

THE CONTRACTOR SHALL INSTALL THE WET WELL (AND VALVE VAULT AND METERING VAULT IF APPLICABLE). ROMTEC UTILITIES WILL PROVIDE A

REPRESENTATIVE FOR TECHNICAL ASSISTANCE ON

THE DAY OF INSTALLATION TO ANSWER ANY QUESTIONS

WILL BE PROVIDED AND INSTALLED BY THE CONTRACTOR. ROMTEC UTILITIES WILL NOT INSTALL ANY OF THE

THAT MAY ARISE. THE CONTRACTOR IS RESPONSIBLE

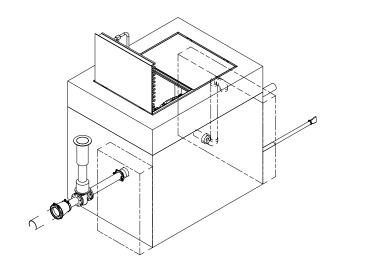
FOR ALL PLUMBING AND ELECTRICAL CONNECTIONS

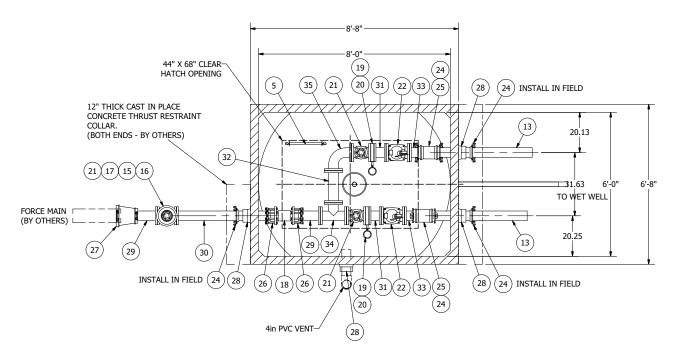
AND INSTALLATION. ITEMS NOTED AS "BY OTHERS'

COMPONENTS SHOWN ON THIS PAGE.

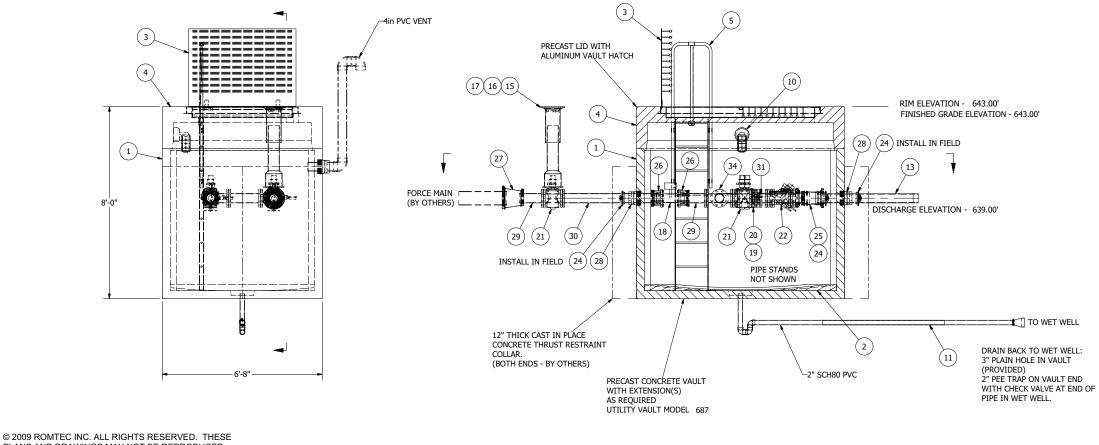
SUPPLIED BY ROMTEC UTILITIES AND DELIVERED TO

4" SS DISCHARGE PIPING

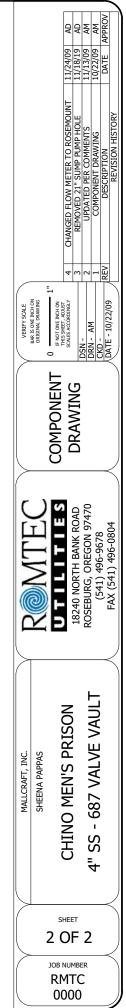




NOTE: VAULT TOP SLAB IS H-20 OCCASIONAL RATED



© 2009 ROMTEC INC. ALL RIGHTS RESERVED. THESE PLANS AND DRAWINGS MAY NOT BE REPRODUCED, ADAPTED, OR FURTHER DISTRIBUTED, AND NO COMPONENTS MAY BE CONSTRUCTED FROM THESE PLANS, WITHOUT WRITTEN PERMISSION OF ROMTEC, INC.



687 VALVE VAULT 4" SS PIPING AND VALVES WITH FLOW METER

NOTE: ALL DIMENSIONS AND ELEVATIONS SHOWN ARE NOMINAL DIMENSIONS. IT IS THE RESPONSIBILITY OF THE ON-SITE CONTRACTOR OR ROMTEC UTILITIES CUSTOMER (NOT ROMTEC UTILITIES) TO VERIFY THE ACCURACY OF ANY CRITICAL DIMENSIONS OR ELEVATIONS PRIOR TO SETTING OR INSTALLING ANY EQUIPMENT.