

58.00 OD

-62.00 BASE OD-

PROFILE VIEW

SECTION A-A

SCALE 1 / 20

ROMTEC UTILITIES WILL NOT INSTALL ANY OF THE

© 2015 ROMTEC INC. ALL RIGHTS RESERVED. THESE

PLANS AND DRAWINGS MAY NOT BE REPRODUCED,

COMPONENTS MAY BE CONSTRUCTED FROM THESE PLANS, WITHOUT WRITTEN PERMISSION OF ROMTEC, INC.

ADAPTED, OR FURTHER DISTRIBUTED, AND NO

COMPONENTS SHOWN ON THIS PAGE.

4' DIAMETER WET WELL 4" DISCHARGE PIPING **EBARA PUMP** 

NOTE: ALL DIMENSIONS AND ELEVATIONS SHOWN ARE NOMINAL DIMENSIONS. IT IS THE RESPONSIBILITY OF THE ON-SITE CONTRACTOR OR ROMTEC UTILITIES CUSTOMER (NOT ROMTEC UTILITIES) TO VERIFY THE ACCURACY OF ANY CRITICAL DIMENSIONS OR ELEVATIONS PRIOR TO SETTING OR INSTALLING ANY EQUIPMENT.

FRONT VIEW

SCALE 1 / 20

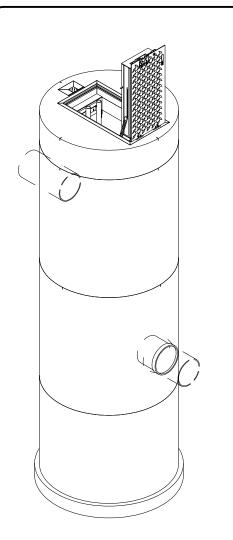
(MORRISON CREEK) C007 SHEET

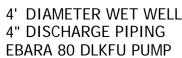
MRCFAC L33

COMPONENT DRAWING

1 OF 1 JOB NUMBER

**RMTC** 0000

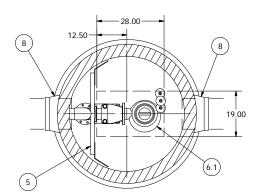




NOTE: CONDUIT TO CONTROL PANEL (BY OTHERS) MINIMUM (1) FOR POWER (1) FOR LEVEL SENSING

ALL MATERIALS SHOWN ON THIS SHEET WILL BE SUPPLIED BY ROMTEC UTILITIES AND DELIVERED TO THE SITE AFTER THE HOLE HAS BEEN EXCAVATED AND SHORED. THE CONTRACTOR SHALL SUPPLY A CRANE OF SUFFICIENT SIZE TO LOWER ALL THE CONCRETE PIECES INTO THE HOLE SAFELY. THE THE CONTRACTOR SHALL INSTALL THE WET WELL (AND VALVE VAULT AND METERING VAULT IF APPLICABLE). ROMTEC UTILITIES WILL PROVIDE A REPRESENTATIVE FOR TECHNICAL ASSISTANCE ON THE DAY OF INSTALLATION TO ANSWER ANY QUESTIONS THAT MAY ARISE. THE CONTRACTOR IS RESPONSIBLE FOR ALL PLUMBING AND ELECTRICAL CONNECTIONS AND INSTALLATION. ITEMS NOTED AS "BY OTHERS" WILL BE PROVIDED AND INSTALLED BY THE CONTRACTOR. ROMTEC UTILITIES WILL NOT INSTALL ANY OF THE COMPONENTS SHOWN ON THIS PAGE.

© 2015 ROMTEC INC. ALL RIGHTS RESERVED. THESE PLANS AND DRAWINGS MAY NOT BE REPRODUCED, ADAPTED, OR FURTHER DISTRIBUTED, AND NO COMPONENTS MAY BE CONSTRUCTED FROM THESE PLANS, WITHOUT WRITTEN PERMISSION OF ROMTEC, INC.



TOP VIEW SECTION B-B SCALE 1 / 20

PROFILE VIEW

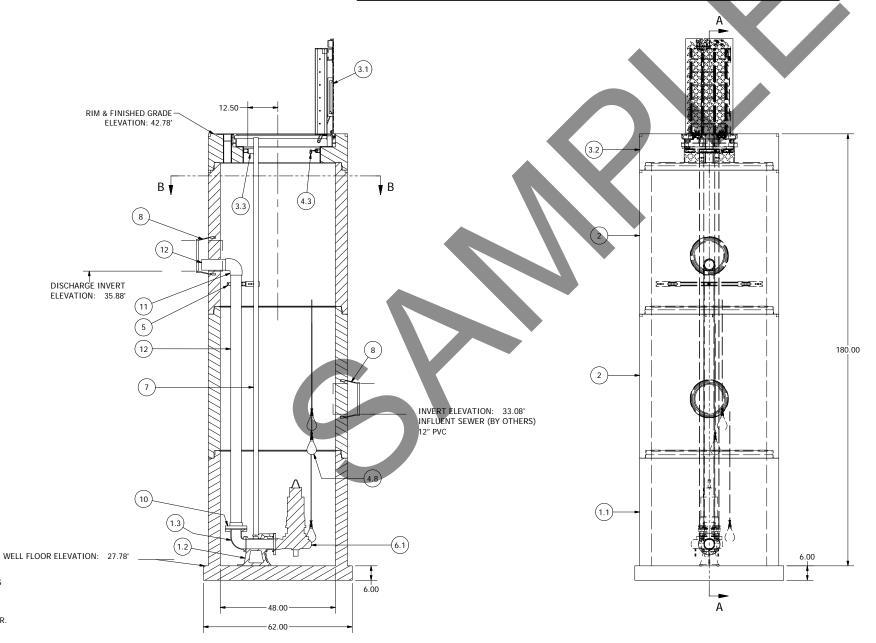
SECTION A-A

SCALE 1 / 20

## NOTE: WET WELL TOP SLAB IS H-20 OCCASIONAL TRAFFIC RATED

FRONT VIEW

SCALE 1 / 20



HATCH OPENING 28" x 19" CLEAR

NOTE: ALL DIMENSIONS AND ELEVATIONS SHOWN ARE NOMINAL DIMENSIONS. IT IS THE RESPONSIBILITY OF THE ON-SITE CONTRACTOR OR ROMTEC UTILITIES CUSTOMER (NOT ROMTEC UTILITIES) TO VERIFY THE ACCURACY OF ANY CRITICAL DIMENSIONS OR ELEVATIONS PRIOR TO SETTING OR INSTALLING ANY EQUIPMENT.

UTILITIES

18240 NORTH BANK ROAD
ROSEBURG, OREGON 97470

MRCFAC L33 (88th STREET) C008 WET WELL ASSEMBLY

SHEET

1 OF 1

RMTC 0000